S D Mahila Mahavidyalya, Narwana Teacher Feedback and analysis Session 2018-19

FEEDBACK SYSTEM

IQAC has made it a tradition to mandatorily collect feedback from alumni in each session through structured feedback forms. The task is completed via Feedback Committee. During the session, the committee distributes and collects the filled feedback forms and submits it to IQAC. Then, IQAC analyses and interprets the data and strives for taking further actions as per feedback report.

Collection of Data: The feedback is collected manually by circulating the feedback forms.

Students: It is being assured that at least 50% of college students fill the feedback forms. Equal representation is given to all streams and proportionate stratified sampling is used for collecting feedback from students.

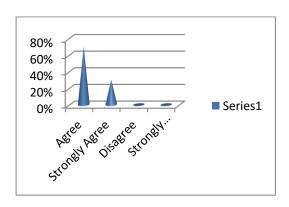
Analysis and Interpretation: The data is analyzed through percentages. Charts and diagrams are prepared for easy understanding by using Microsoft Excel.

Action Taken Report: Based on the analysis, IQAC in consultation with principal, calls for meetings to discuss raised issues and suggestions. Necessary actions to be taken are decided accordingly. Action taken report is prepared.

Teachers Feedback Analysis Report PERCENTAGE OF TEACHERS' RESPONSES

	Agree	Agree	Strongly Agree	Disagre e	Strongly disagree
1	The College vision, philosophy and objectives are referred to and reflected in college decisions.	70%	30%	0%	0%
2	Recognition/incentive/appreciation of the individual work is given.	60%	40%	0%	0%
3	The Principal is approachable and assessable and believe in continuous development of the staff.	70%	30%	0%	0%
4	The college provides full freedom to adopt new techniques/strategies of teaching.	80%	20%	0%	0%
5	The college has good infrastructural facilities as: Library, Laboratories, Rest Room and Medical facilities etc.	70%	28%	2%	0%
6	Students are disciplined and respectful to the staff members.	60%	40%	0%	0%

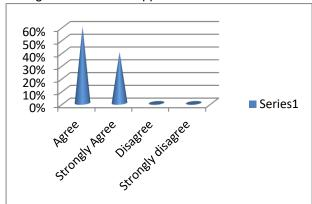
1. The College vision, philosophy and objectives are referred to and reflected in college decisions.



From the above feedback analysis, we conclude that majority of the students (70%)

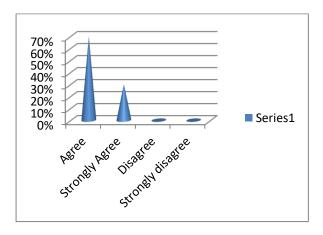
agreed, Students (30%) strongly agreed and students (00%) are disagreed.

2. Recognition/incentive/appreciation of the individual work is given.



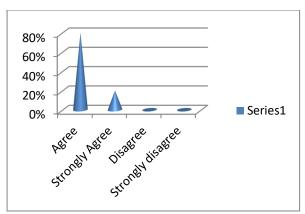
From the above feedback analysis, we conclude that majority of the students (60%) agreed, Students (40%) strongly agreed and students (00%) are disagreed.

3. The Principal is approachable and assessable and believe in continuous development of the staff.



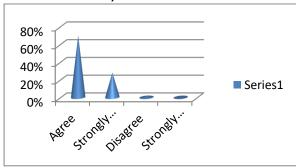
From the above feedback analysis, we conclude that majority of the students (70%) agreed, Students (30%) strongly agreed and students (00%) are disagreed.

4. The college provides full freedom to adopt new techniques/strategies of teaching.



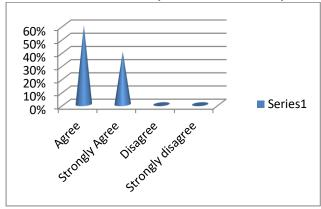
From the above feedback analysis, we conclude that majority of the students (80%) agreed, Students (20%) strongly agreed and students (00%) are disagreed.

5. The college has good infrastructural facilities as: Library, Laboratories, Rest Room and Medical facilities etc.



From the above feedback analysis, we conclude that majority of the students (70%) agreed, Students (28%) strongly agreed and students (02%) are disagreed.

6. Students are disciplined and respectful to the staff members.



From the above feedback analysis, we conclude that majority of the students (60%) agreed, Students (40%) strongly agreed and students (00%) are disagreed.

Suggestions given by Teachers after feedback:-

- 1. Availability of online resources required in teaching and research.
- 2. Awareness about latest development among teachers

Teacher's feedback action taken report:-

After taking feedback from teacher action take report by the college:-

- 1. A wide of national and international E-Books and E-journals facility were made available. N-List id will be providing.
- 2. Administrative support was provided to teachers for pursuing online FDP.